
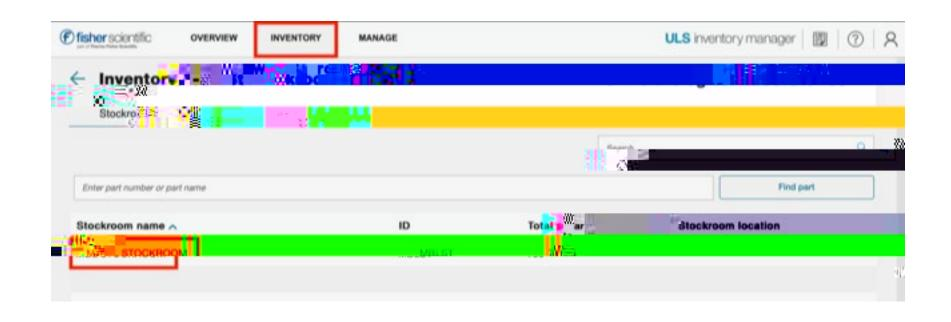
## How to View MBL Stockroom Inventory

## Enter ULS website: <a href="https://ulsimcentral-d0f656fbe.dispatcher.us2.hana.ondemand.com/">https://ulsimcentral-d0f656fbe.dispatcher.us2.hana.ondemand.com/</a>

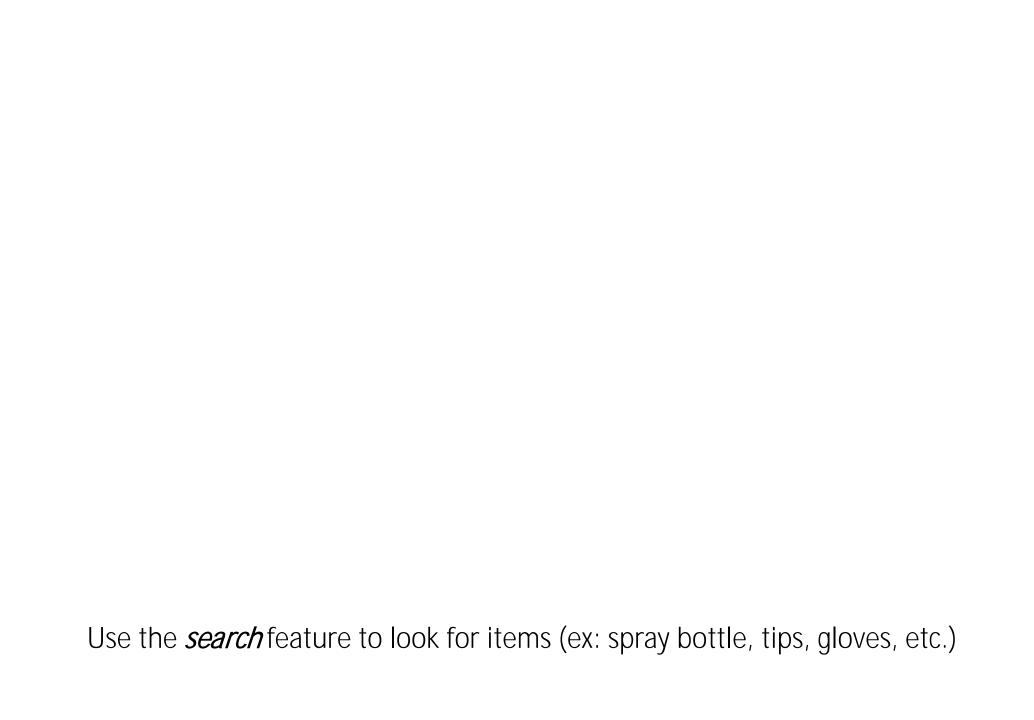
Make sure you are \_\_\_ currently logged into fishersci.com if you have an account already!



Username: inventoryview Password: Mbl\$tockrm1



## Select Inventory Tab Double click on MBL Stockroom





- location of item in the stockroom
  - Bin locations marked are only used for ordering " part numbers
    - Ex: 20WU22 is the 20WU22EA which is the
- product (how we purchase) for product (how we sell)

= unit of measure

- = max quantity that the stockroom carries
- = reorder point
- = quantity on hand
- = quantity on order
- = discontinued or do not replenish (DNR)

The report viewer is limited and does not show prices. If you have a question or need a price, please contact <a href="mailto:stockroom@mbl.edu">stockroom@mbl.edu</a> or call 508-289-7236.

Thank you,

MBL Stockroom Evie Gomes